

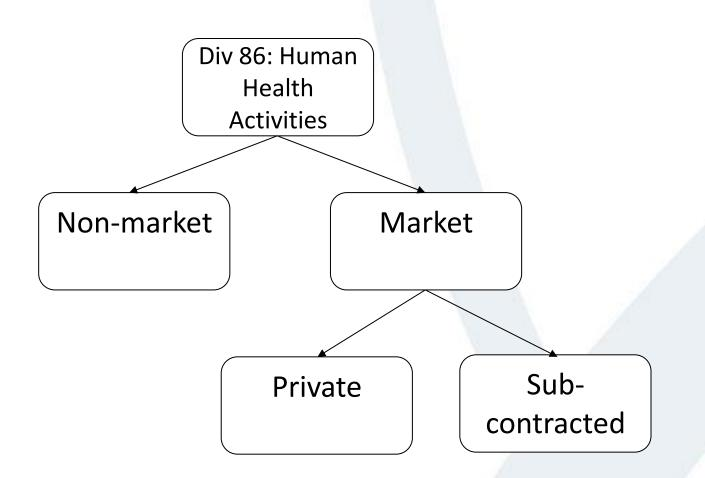
Mini presentation: Turnover/Output for Human Health Activities

Kat Pegler, Claire Dobbins and Geoff Bright Office for National Statistics, UK

Human health activities - UK Market

- Represents 5% GDP(O)
- 77% services funded by UK Government
- Private healthcare services available at market prices
- Subcontracted services delivered by private sector, paid for by Government

Human health activities - UK Market



UK approach – Non-market services

Current Price	Volume	Deflator
Government spend	Cost-weighted activity index	Derived

=

=

Government spend

Cost-weighted activity index

Implied deflator

Government spend

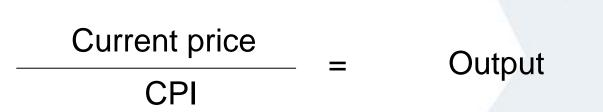
Implied deflator

Output

UK approach – Market services

Current Price	Volume	Deflator
Derived	Workforce Jobs	CPI (Health Services)

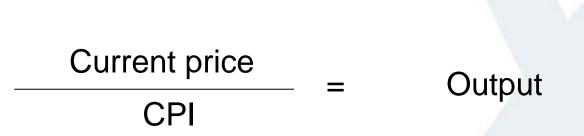
Workforce jobs x CPI = Current price



UK approach – Subcontracted services

Current Price	Volume	Deflator
Derived	Cost-weighted activity index	CPI (Health Services)

Cost-weighted x CPI = Current price activity index



UK Approach

Three main problems:

- Classifications
- Data availability
- Subcontracted services

UK Problems – Classifications

- Market and non-market split is important in UK but not represented in classifications
- UK defines own breakdown below division not aligned to current classifications

UK Problems – Data availability

- Lack of suitable data to allow calculation of output below division level
- No SPPI available for human health
- Improvement for market activity
 - current price derived from workforce jobs and CPI
 - new source of turnover data about to be introduced
 - used at divisional level only

UK Problems – Subcontracted services

- Currently treated as market activities as provided by private companies
- But...deflation with CPI not correct if services are paid for by Government
- Due to be treated as non-market activity when UK National Accounts next published

Questions?